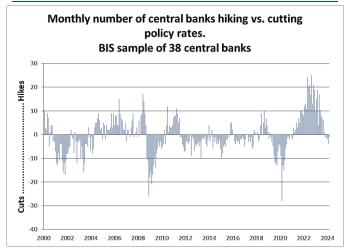


# Summary

- 1. Rate cuts incoming: we expect both the ECB and the Fed to cut rates in June, with the ECB taking the lead for the first time ever (albeit by only 6 days). Our forecast is for three 25bps rate cuts this year and three more next year in the eurozone. In the US, we expect the Fed to cut rates by 25bps three times this year, four times next year and three times in 2026.
- 2. US and German long-term bond yields should fall in Q2 and Q3, and could find some support in Q4. We are Positive on US government bonds and Neutral on German government bonds. We expect the US 10-year yield to fall to 4% over the next 12 months, while the German equivalent should reach 2.25%. We have extended our preference for intermediate maturities (up to 10 years) in both the US and Germany.
- 3. Have corporate credit spreads become too tight? Credit spreads in both EUR and USD, as well as IG and HY, have tightened and appear low. However, historical data shows that they can remain low for years. Fundamentally, tight spreads can be justified because the risk of recession has decreased, and companies are financially strong. Elevated yields are attracting investors, resulting in strong demand and absorption of new bond supply. Credit spreads may tighten slightly further in the coming months. We predict low but positive returns in credit. Favour IG corporate bonds over HY, and EUR over USD. Prefer intermediate maturities (up to 7 years).
- 4. Opportunities in Fixed Income: we are Positive on US Treasuries, US inflation-linked bonds, US Agency Mortgage-Backed Securities, UK gilts, as well as European and US investment grade corporate bonds. We are also Positive on Emerging Market bonds in hard and local currency.

Contents	
Central Banks	2
Bond yields	3
Theme in focus: Have corporate credit spreads become too tight?	4
Recommendations & Data	5
Returns and Team	6
Disclaimer	7

#### THE GREAT CENTRAL BANK POLICY REVERSAL HAS STARTED: CENTRAL BANKS ARE GRADUALLY EMBARKING IN RATE-CUTTING CYCLES



Source: BIS, LSEG Datastream, BNPP WM, 31/03/2024

Drafting completed on 4 April

#### **Edouard Desbonnets**

Senior Investment Advisor, Fixed Income BNP Paribas Wealth Management





# Central banks

# The plan is to cut rates in June

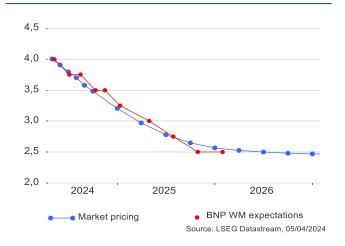
### **European Central Bank (ECB)**

Heading in the right direction but slowly: headline inflation over Q1 was in line with the ECB's projections. However, services inflation remained stable at 4.0% for five consecutive months. Wage developments indicate a gradual return to normal, reducing the urgency for the ECB to act quickly. Meanwhile, risks to the growth outlook remain tilted to the downside.

No commitment for June but a clear intention to start dialling back the restrictive monetary policy stance: the ECB remains cautious and prefers datadriven decisions. Barring surprises, we think that the plan is to start cutting rates in June.

Our view: we forecast three 25bps rate cuts this year (June, September and December) and three more next year. By the end of 2025, we expect the ECB rate to reach 2.5%. This will mark the end of the rate-cutting cycle, as 2.5% is a good estimate of the neutral rate, which neither stimulates nor slows economic activity.

#### WE FORECAST A RATE-CUTTING CYCLE BROADLY IN LINE WITH MARKET EXPECTATIONS



### **US Federal Reserve (Fed)**

The economy is doing better: the Fed revised its projections for 2024 to higher growth, lower inflation and lower unemployment rate, compared to its last projections made in December 2023.

However, the Fed has not changed its view on rate cuts: three times 25bps this year according to the median view of each policymaker. Note, however, that the average view has moved from 2.7 to 2.3 rate cuts.

**Why?** The Fed is implicitly saying that it will tolerate inflation running above target and that it is not worth damaging the labour market to get back to the 2% inflation target faster.

**Our view:** the Fed's plan is to cut rates in June, barring a major surprise on the inflation front. Given the strength of the economy, we expect the Fed to cut rates 3 times (25bps each) this year (previously 4). We expect 4 cuts in 2025 and 3 in 2026, bringing the Fed funds rate down to the neutral rate of 3%.

# OUR EXPECTATIONS FOR THE FED'S POLICY RATE, THE MARKET PRICING AND THE FED'S PLAN ARE QUITE IN LINE



#### INVESTMENT CONCLUSION

Both central banks plan to cut rates in June in our view. This would mark the first time in history that the ECB initiates a rate-cutting cycle before the Fed, as the ECB's meeting is six days prior to the Fed's. Our forecast is for three 25bps rate cuts this year and three more next year in the eurozone. In the US, we expect the Fed to cut rates by 25bps three times this year, four times next year and three times in 2026.



# Bond yields

# Long-term rates likely to decline modestly

The correlation between daily changes in US and German 10-year yields has remained consistently high, at around 100% over the past 6 months. However, this correlation has weakened somewhat recently.

In March, interest rates in the US stalled, while they fell in Germany, following a significant rise in February. These movements can be attributed to fewer revisions in the pricing of central bank rate cuts.

A notable development was the decline in interest rate volatility, which collapsed to levels close to its long-term average. This decline could be attributed to a clearer outlook for upcoming central bank decisions, which bodes well for risk assets and for carry products.

We anticipate a modest decrease in long-term interest rates in Q2 and Q3 as central banks implement rate cuts, followed by a slight increase in Q4, considering the political risks and a potential higher term premium.

10-YEAR RATES				
5	- 5			
4	- 4			
3	- 3			
2	-2			
1	1			
0	0			
-1	14 15 16 17 18 19 20 21 22 23 24	1		
	US Germany UK Forecasts Source: LSEG Datastream, 05/04/2024			

	Maturity (years)	04/04 2024	3-month target	12- month target	
	Policy rate	5.50	5.25	4.50	
	2	4.64	4.50	4.00	
USA	5	4.29	4.25	4.00	
	10	4.30	4.00	4.00	
	30	4.47	4.25	4.25	
	Policy rate	4	3.75	3.00	
	2	2.86	2.50	2.25	
Germany	5	2.36	2.25	2.25	
	10	2.36	2.00	2.25	
	30	2.52	2.25	2.50	
	Policy rate	5.25	5.00	4.25	
	2	4.19	4.00	3.50	
UK	5	3.88	3.75	3.50	
	10	4.02	4.00	3.65	
	30	4.54	4.30	4.00	
Source: Refinitiv Datastream, BNP Paribas WM					

### INVESTMENT CONCLUSION

We are Positive on US government bonds and Neutral on German government bonds. We expect the US 10-year yield to fall to 4% over the next 12 months, while the German equivalent should reach 2.25%. We have extended our preference for intermediate maturities (up to 10 years) in both the US and Germany.



# Theme in Focus

# Have corporate credit spreads become too tight?

Credit spreads have been tightening for the past five months, with only minor exceptions such as EUR high yield (HY) spreads in March due to a handful of specific issuers. This raises the question of whether credit spreads are now too tight.

Admittedly, credit spreads appear low, with the oneyear percentile sitting at a very low level for both EUR and USD investment grade (IG) and HY bonds. On a longer historical range, USD spreads remain very low, around the 6<sup>th</sup> percentile for both IG and HY bonds. However, EUR spreads are close to the median spreads over the past 10 years, around the 43<sup>rd</sup> percentile.

From a historical perspective, current credit spreads are not unprecedented, and periods such as 2004-2007 demonstrate that spreads can remain low for several years.

Tight spreads make sense because the risk of recession has decreased, economic growth is holding up in the US and slowly recovering in the eurozone. Corporate earnings are robust, balance sheets are generally strong, and companies have ample cash.

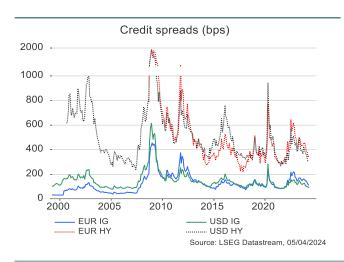
Additionally, yields are high due to elevated risk-free rates, and stand above the 80<sup>th</sup> percentile over the past 10 years in both EUR and USD, as well as IG and HY. This explains investors' appetite for credit and the strong oversubscription of new issues. The supply of new bonds has been abundant since 1 January and has been readily absorbed.

Looking ahead, short-term interest rates are expected to decrease as central banks cut rates. As a result, some of the USD6 trillion currently held in money market funds will be invested elsewhere, including in credit markets, providing a further boost.

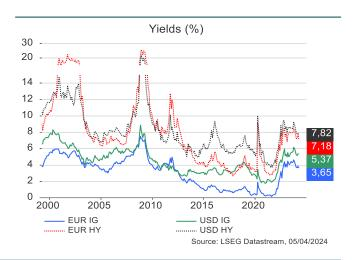
Credit spreads may tighten slightly in the coming months. We anticipate low but positive returns in credit, due to strong demand and improvements in both fundamentals and credit conditions. We favour IG over HY bonds, which we believe are priced to perfection, and EUR credit over USD credit.

We may reconsider our stance on corporate bonds in a few months' time, as the summer lull and the US election risk could lead to some volatility in interest rates, which typically has a negative impact on carry products.

#### **CREDIT SPREADS ARE TIGHT...**



#### ... BUT ALL-IN YIELDS ARE HIGH



#### INVESTMENT CONCLUSION

Credit spreads in both EUR and USD, as well as IG and HY, have tightened and appear low. However, historical data shows that they can remain low for years. Fundamentally, tight spreads can be justified because the risk of recession has decreased, and companies are financially strong. Elevated yields are attracting investors. Credit spreads may tighten slightly further in the coming months. We predict low but positive returns in credit. Favour IG corporate bonds over HY, and EUR over USD. Prefer intermediate maturities (up to 7 years).



# **Our Investment Recommendations**

Asset class	Zone	Our opinion		
	Germany	=	Neutral on German sovereign bonds.	
Government bonds	Peripheral countries	=	Neutral on peripheral debt (Portugal, Italy, Spain, Greece).	
	United States	+	Positive on US government bonds and US TIPS.	
Corporate bonds Investment Grade	Eurozone United States	+	<ul> <li>Eurozone and US: Positive opinion. Prefer intermediate maturities (up to 7 years).</li> <li>Positive on convertible bonds in the eurozone.</li> </ul>	
Corporate bonds High Yield	=		<ul><li>Neutral on HY bonds.</li><li>Positive on <i>fallen angels</i> and <i>rising stars</i>.</li></ul>	
Emorging bonds	In hard currency	+	Positive on EM hard currency bonds (sovereign and corporate).	
Emerging bonds	In local currency	+	Positive on local currency government bonds.	

# Market Data

	10-year rate (%)	Spread (bp)	Spread change 1 month (bp)
United States	4.30		
Germany	2.36		
France	2.86	51	3
Italy	3.72	136	-7
Spain	3.19	83	-4
Portugal	3.04	68	4
Greece	3.31	95	-3
04/04/2024 Source: Refinitiv Datastream			

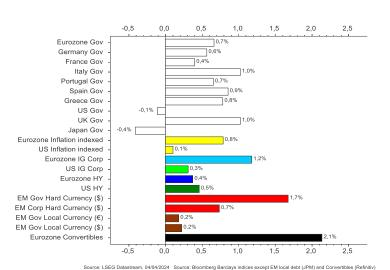
	Yield (%)	Spread (bp)	Spread change 1 month (bp)
Global	3.78	39	-1
Corporate bonds IG EUR	3.65	110	-11
Corporate bonds IG USD	5.37	90	-6
Corporate bonds HY EUR	7.18	350	11
Corporate bonds HY USD	7.82	312	2
Emerging government bonds in hard currency	7.63	319	-29
Emerging corporate bonds in hard currency	6.82	230	-10
Emerging government bonds in local currency	6.29	201	11
			04/04/2024

Source: Refinitiv Datastream, Bloomberg



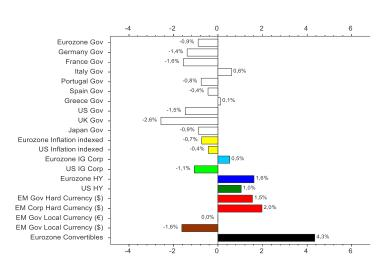
# Returns

#### **OVER ONE MONTH**



EM = Emerging Markets

#### SINCE 01/01/2024



Source: LSEG Datastream, 04/04/2024 Source: Bloomberg Barclays indices except EM local debt (JPM) and Convertibles (Refinitiv

#### THE INVESTMENT STRATEGY TEAM



#### **FRANCE**

#### **Edmund SHING**

Global Chief Investment Officer

#### Jean-Roland DESSARD

Chief Investment Advisor

#### **Isabelle ENOS**

Investment Advisor

**ITALY** 

#### Luca IANDIMARINO

Chief Investment Advisor

# BELGIUM

#### **Philippe GIJSELS**

Chief Investment Advisor

#### **Alain GERARD**

Senior Investment Advisor, Equities

#### **Xavier TIMMERMANS**

Senior Investment Strategist, PRB

#### **GERMANY**

#### **Stephan KEMPER**

Chief Investment Strategist **Stefan MALY** 



#### LUXEMBOURG

#### **Guy ERTZ**

Chief Investment Advisor - Deputy Global CIO

### **Edouard DESBONNETS**

Senior Investment Advisor, Fixed Income

#### **ASIA**

#### **Prashant BHAYANI**

Chief Investment Officer, Asia

### **Grace TAM**

Chief Investment Advisor, Asia



# CONNECT WITH US



# wealthmanagement.bnpparibas

#### **DISCLAIMER**

This marketing document is communicated by the Wealth Management Métier of BNP Paribas, a French Société Anonyme, Head Office 16 boulevard des Italiens, 75009 Paris, France, registered under number 662 042 449 RCS Paris, registered in France as a bank with the French Autorité de Contrôle Prudentiel et de résolution (ACPR) and regulated by the French Autorité des Marchés Financiers (AMF). As marketing material, it has not been prepared in accordance with legal and regulatory requirements aimed at ensuring the independence of investment research and is not subject to any prohibition on dealing ahead of its dissemination. It has not been submitted to the AMF or any other market authority.

This document is confidential and intended solely for the use of BNP Paribas SA, BNP Paribas Wealth Management SA or their affiliates ("BNP Paribas") and the persons to whom this document has been delivered. It may not be distributed, published, reproduced or disclosed by any recipient to any other person, nor may it be quoted or referred to in any document, without the prior consent of BNP Paribas.

This document is provided solely for information and shall not constitute an offer or solicitation in any state or jurisdiction in which such an offer or solicitation is not authorized, or to any person to whom it is unlawful to make such offer, solicitation or sale. It is not, and under no circumstances is it to be construed as, a prospectus.

Although the information provided herein may have been obtained from published or unpublished sources considered to be reliable and while all reasonable care has been taken in the preparation of this document, BNP Paribas does not make any representation or warranty, express or implied, as to its accuracy or completeness and does not accept responsibility for any inaccuracy, error or omission. BNP Paribas gives no warranty, guarantee or representation as to the expected or projected success, profitability, return, performance, result, effect, consequence or benefit (either legal, regulatory, tax, financial, accounting or otherwise) of any product or transaction. Investors should not place undue reliance on any theoretical historical information regarding such theoretical historical performance. This document may contain or refer to past performance; past performance is no guarantee for future performance.

The information contained in this document has been drafted without prior knowledge of your personal circumstances, including your financial position, risk profile and investment objectives.

Prior to entering into a transaction each investor should fully understand the financial risks, including any market risk associated with the issuer, the merits and the suitability of investing in any product and consult with his or her own legal, tax, financial and accounting advisors before making his or her investment. Investors should be in a position to fully understand the features of the transaction and, in the absence of any provision to the contrary, be financially able to bear a loss of their investment and willing to accept such risk. Investors should always keep in mind that the value of investments and any income from them may go down as well as up and that past performance should not be seen as an indication of future performance. Any investment in a product described herein is subject to the prior reading and understanding of the legal documentation concerning the product, and in particular the one which describes in details the rights and obligations of investors as well as the risks inherent to an investment in the product. Save as otherwise expressly agreed in writing, BNP Paribas is not acting as financial adviser or fiduciary of the investor in any transaction. The information, opinions and projections expressed herein reflect the opinion of their author at the time of writing; they are not to be relied upon as authoritative or taken in substitution for the exercise of judgment by anyone, and are subject to change without notice. Neither BNP Paribas nor any BNP Paribas Group entity accepts any liability whatsoever for any consequences that may arise from the use of information, opinions or projections contained herein.

As distributor of the products described herein, BNP Paribas may receive distribution fees on which you can obtain more information upon specific request. BNP Paribas, their employees or administrators may hold positions in these products or have dealings with their issuers.

By accepting this document, you agree to be bound by the foregoing limitations.

© BNP Paribas (2024). All rights reserved.

Pictures from Getty Images.

